

### RBI and TIS have decided to join forces because of various reasons in the favor of our mutual clients

#### **Partnership Strategic Goals**

#### **RBI & TIS Value Proposition**

#### **Client-Advantages**



Extend reach

With this joint approach, we are increasing the reach of our products and services through integrating vice versa. We are both serving clients in various geographies and industries, which make sense to merge.

- A much broader productsuite and geographical reach of accounts
- Leading bank-products in client's preferred environments



Plug & Play

Create plug & play integration and onboarding of bank products and services for customers. We are minimising the efforts of onboarding new client-setups as well as single product enhancements. This saves time, efforts and money for all involved parties.

- Massive reduction of onboarding-efforts
- Reduction of financial investments
- Faster time to market
- Opportunity to test fast and adjust individual treasury setups



Co-Creation

Mutual creation of **new products** and services. RBI and TIS are both constantly enhancing their offerings. We are aligning our roadmaps and priorities and are focusing on mutual product-developments.

Ready for next-gen API powered Cash Management: RBI to work closely with TIS to further innovate API offering & experience.

- Mutual products perfectly fitting together
- Certainty that providers are striving to be future-proof together
- Highest degree of innovation in the market



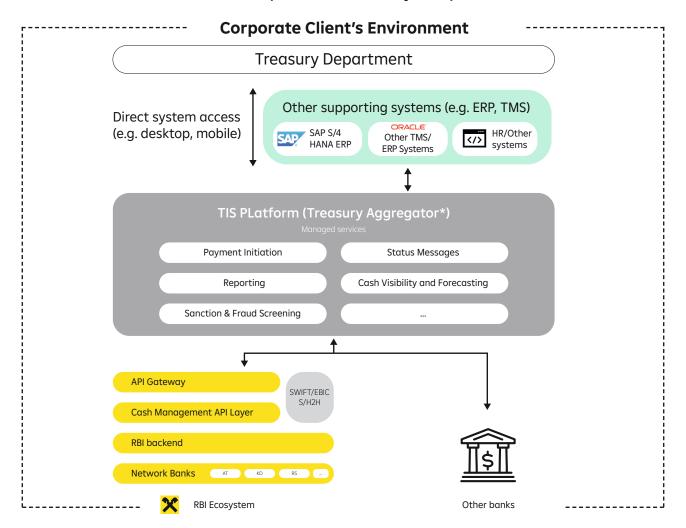
Market knowledge

Understand Corporate's needs, related challenges & available solutions to better support corporate clients and reinforce trusted advisors role.

- Tailored products based on experience from both technology as well as banking perspective
- Innovation through the eyes of a customer

### The TIS-Platform ensures "Plug'n Play" experience for corporate clients using RBI APIs

#### **Exemplified Connectivity Setup**



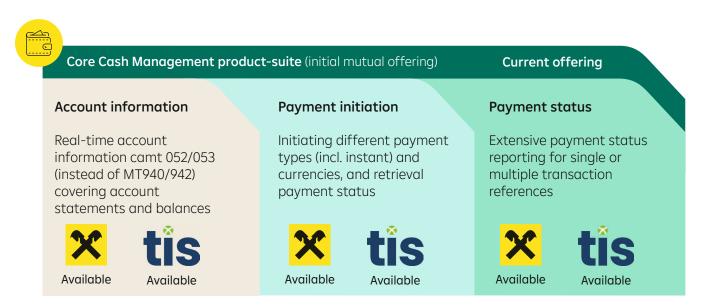
#### **Technical Benefits Of Using TIS With RBI APIs**

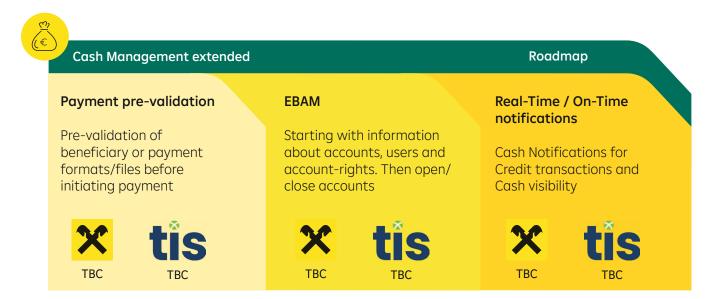
- Corporate clients will be able to seamlessly connect to API powered products/services of RBI (+ other financial institutions) via the TIS platform & manage their treasury operations centrally using their preferred system
- Fast and standardised onboarding due to proven processes
- Enjoy CM securely & directly within your TIS system: integrated with existing credentials and workflows
- Unlock potential of RBI APIs & related benefits via TIS: real-time visibility & functionality across the RBI network based on a growing API offering
- Process & cost optimisation: managed service for maintenance (e.g. technology mediation RBI & TIS) + optimisation based on APIs (e.g. smart automation by design in collaboration with TIS)
- Manage RBI & other bank relations via one interface (multibank view)

<sup>\*</sup>Treasury Aggregators offer mature Corporates a single platform to manage all bank connections regardless of channel. Functionality can overlap with TMS but is more focusing on extended CM functionality (E-BAM, Payments, Statements). If a Treasury Aggregator is being used – it becomes single source of truth for core CM data and synchs with all other relevant systems

### RBI and TIS offer a joint product-suite and roadmap

Based on our client's highest priorities, RBI & TIS decided to prioritize on the joint development roadmap the topics of **Pre-Validation services**, **EBAM services and Real-Time / On-Time notifications**.





# Together, we are enabling RBI account information through the TIS interface in a much faster manner



#### **Today's Treasury**

Normally, batch processing as well as end-of-day balances & statements are treasury's reality.



#### Tomorrow's Treasury

APIs will become the "new-normal" - an API is a set of programming code that enables automated & real-time data transmission between one system and another. This enables: Real-time & on demand payments & balances.



Overview of RBI country coverage, to be "real-time" by the end of 2023

## Overview: API channel activation is a Plug & Play approach and can be done with minimum client-efforts

API Activation in three steps







### 1. Pre-alignment & contracting

- Decide on accounts and services which should get enabled via Open APIs
- Order the Open API connections by your dedicated account manager
- Receive and sign the Open APIs Corporate Seal contract

• N.A.



### 2. Technical configuration

- Purchase a ticket from trusted Certificate Authority and share the public key and trust chain with both RBI and TIS
- Get credentials in the RBI API marketplace and share the ClientID with RBI (https://api. rbinternational.com/home)
- RBI provides their trust chain and CN (if required)

- Set-up new bank link (details on the next slide) in TIS
- Upload RBI client ID and client secret and RBI certificate in TIS
- Select bank account and selection of statement format (intra-day or end-of-day)



## 3. Testing & final adjustments

- User testing to verify APIs fulfil requirements
- Evaluation & adjustments

Go-live



Full Go-live



### X Activation of the technical environments

#### 1. How To Activate The RBI Test Environment



1. Get a certificate for the Sandbox environment. It can either be a self-signed certificate or from a trusted Certificate Authority, which will be used for encrypted message exchange.



2. Register on the RBI marketplace (https://api.rbinternational.com)



3. Connect to the Cash Management sandbox environment of RBI



4. Use the generated ClientID and ClientSecret for the authorization of the API

#### 2. How To Activate The RBI Production Environment



1. Get a certificate from a trusted Certificate Authority which will be used for encrypted message exchange



2. Connect to the Cash Management production environment of RBI in the marketplace



- 3. Provide following data to RBI
- ClientID which was generated in the marketplace
- Public Key + Trust chain of the certificate



4. RBI needs to configure the ClientID, certificate and account information to enable access to the API



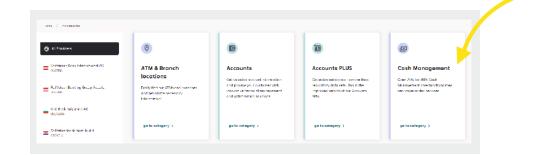
5. If required RBI will provide the Trust Chain, Common Name and Issuer of public key

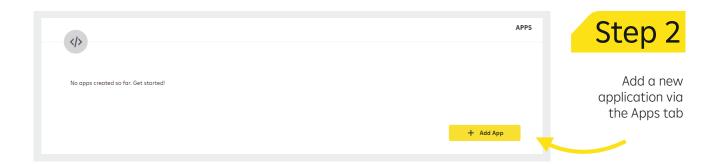
### How to connect to our two environments, derive credentials and select your APIs

Please register on the RBI marketplace (https://api.rbinternational.com)

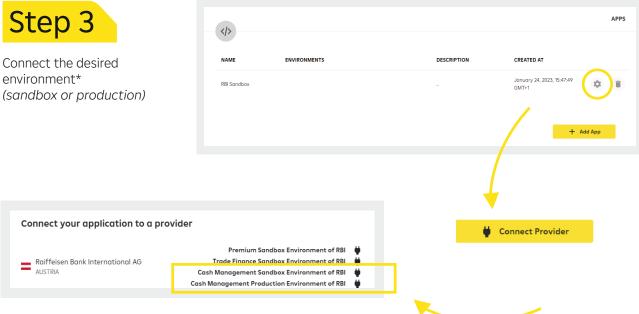
### Step 1

(Optional) Once registered, you can find all available Cash Management APIs by clicking on the APIs tab.





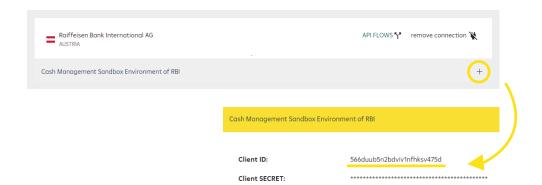
Connect the desired environment\*

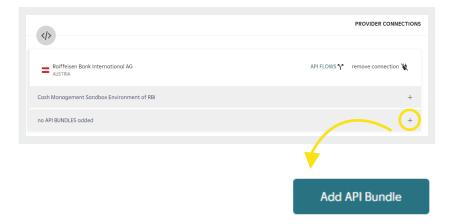


\*Before connecting to the Production endpoint please make sure that you save your client secrets, have created a nonprivate organization and are administrator of that organization

### Step 4

The ClientID can be found by expanding the respective environment entry





### Step 5

API bundles can be added by expanding the "API bundle" area and clicking on "Add API Bundle" and choosing the desired API

### Step 6

(Optional) To execute an example API call, click on API flows on the "Provider Connections" page and execute the desired API flow

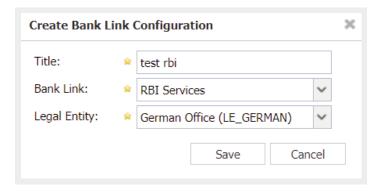


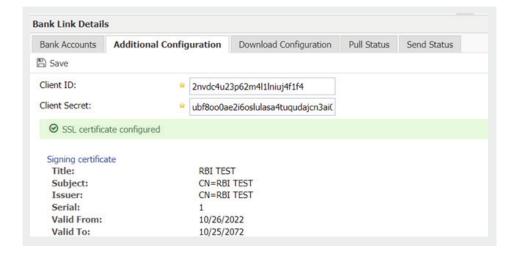


# Switching RBI accounts to the Open API connection within the TIS application is an easy operation

## Step 1

Setting up a new RBI Account Statements bank link



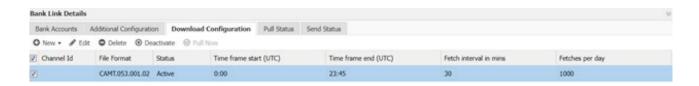


### Step 2

Provide credentials from RBI marketplace (Client ID & Secret) and import certificate

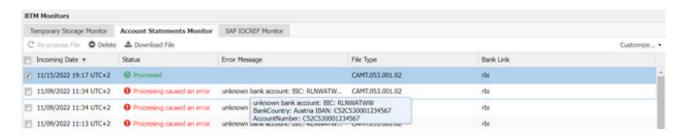
## Step 3

Statement configuration: format, frequency, and status



## Step 4

#### Statement and data listing





Remark: For production environment, the accounts and certificates need to be set up on RBI side, as well.





Treasury Intelligence Solutions GmbH Langer Anger 7 D-69115 Heidelberg

+49 - 6227 69 - 8240 info@tispayments.com